# Synthesis and Crystallization of the 5'-Benzoyl Guanosine Derivative

Michael Robinson

#### Abstract

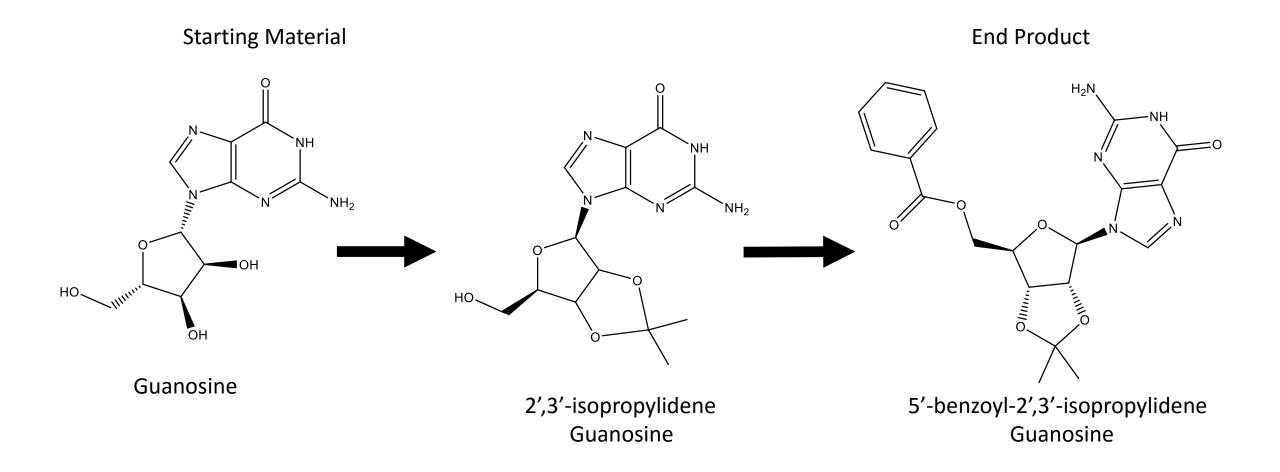
The overall goal of this project was to successfully synthesize a specific derivative of Guanosine, 5'-Benzoyl-2',3'-isopropylidene Guanosine, and subsequently establish a method which will result in the creation of large, clear crystals of the hexadecamer form of the compound. Guanosine derivatives self-organize into quartets, forming a primarily planar ring. Through additional chemical manipulation these rings can then be forced to stack on top of one another, with one symmetrical pair in the middle, and the surrounding two planes being symmetrical to one another. These crystals were then analyzed via x-ray crystallography to determine the exact molecular structure, and to characterize the types of interactions between layers. Prior to my success in this project, this derivative had never been successfully characterized by x-ray crystallography

## Questions I'm looking at

- How can the 5'-benzoyl-2',3'-isopropylidene Guanosine derivative be synthesized?
- Can the hexadecamer of 5'-benzoyl-2',3'-isp-G be crystallized?

## Progress made (Success!)

- Synthesis of 5'-benzoyl derivative from Guanosine
- Crystallization of 5'-benzoyl derivative



#### How do we make the Hexadecamer?

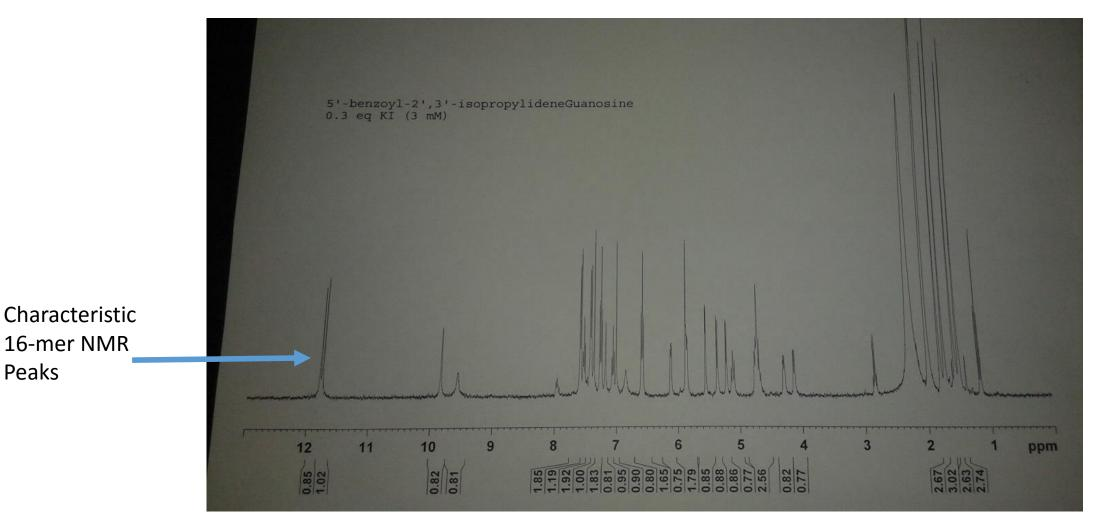
- Aqueous KI Solution or K-DNP solution is dried out in a vial
- Some number of equivalents of G-Derivative are added with Deuterated Chloroform or Deuterated Acetonitrile
- Sonication, and stirring overnight
- Test to see if the 16-mer structure formed via NMR400

## 16-mer Conditions

- Tested a number of different conditions with 100mg/1mL Potassium lodide Solution or K-DNP Solution
  - 1:1 equivalents
  - 1:.3 equivalents ← Big Winner!
  - 2:1 equivalents
  - Etc.

## 16-Mer NMR (Successful Solutions!)

Peaks




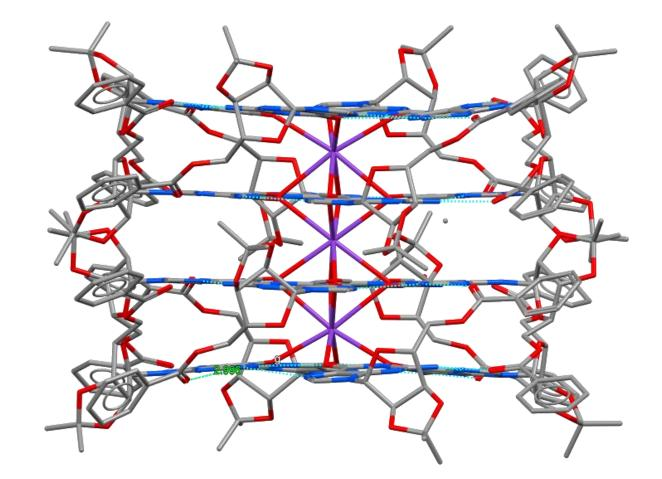
## Tested Crystallization Techniques

- Slow Evaporation
  - Room Temperature
    - Inside and outside of Dessicator
- Solvent Diffusion
  - Room Temperature
    - With and without Benzene co-crystallization agent
  - Refrigerator
    - With and without Benzene co-crystallization agent

## Success!

Grown crystals in solution!





Crystal Structure determined by Dr. Zavalij of the X-Ray Crystallography Facility

## Problems

- K-DNP did not form exclusively 16-mer
  - Formed a mixture of 8-mer and 16-mer, unusable for my purposes
- Room temperature crystallization flat-out didn't work
- Crystallization had to be done in the fridge
  - Increases the amount of time needed between trials, makes it difficult to see what didn't work

### **Future Directions**

- Pi-Stacking Compounds
  - Organic soluble dyes
    - I plan on working on this next semester
- DNA Intercalating Compounds

## Bibliography

Altieri, A.; Franceschin, M.; Nocioni, D.; Alvino, A.; Casagrande, V.; Scarpati, M. L.; Bianco, A. Total Synthesis Of Taspine and a Symmetrical Analogue: Study of Binding to G-Quadruplex DNA by ESI-MS. European Journal of Organic Chemistry Eur. J. Org. Chem. 2012, 2013, 191–196.

Collazo-Ramos, A. L.; Garcia-Arriaga, M.; Rivera, J. M. Synthesis And Self-Assembly of a Guanine Derivative in Aqueous Media. Abstracts of Papers, 237th ACS National Meeting. 2009, CHED-876.

Davis, J. T. G-Quartets 40 Years Later: From 5'-GMP To Molecular Biology and Supramolecular Chemistry. ChemInform. 2004, 35.

Davis, J. T.; Kaucher, M. S.; Kotch, F. W.; Iezzi, M. A.; Clover, B. C.; Mullaugh, K. M. Kinetic Control In Noncovalent Synthesis: Regioselective Ligand Exchange into a Hydrogen Bonded Assembly. Org. Lett. Organic Letters. 2004, 6, 4265–4268.

Davis, J. T.; Spada, G. P. Supramolecular Architectures Generated By Self-Assembly of Guanosine Derivatives. ChemInform. 2007, 38.

Forman, S. L.; Fettinger, J. C.; Pieraccini, S.; Gottarelli, G.; Davis, J. T. Toward Artificial Ion Channels: A Lipophilic G-Quadruplex. J. Am. Chem. Soc. Journal of the American Chemical Society. 2000, 122, 4060–4067.

Growing Crystals. Growing Crystals, http://web.mit.edu/x-ray/cystallize.html.

Kaucher, M. S.; Lam, Y.-F.; Pieraccini, S.; Gottarelli, G.; Davis, J. T. Using Diffusion NMR To Characterize Guanosine Self-Association: Insights Into Structure and Mechanism. Chemistry - A European Journal Chem. Eur. J. 2005, 11, 164–173.

Kaucher, M. S.; Davis, J. T. N2, C8-Disubstituted Guanosine Derivatives Can Form G-Quartets. Tetrahedron Letters. 2006, 47, 6381–6384.

## Bibliography cont.

Masiero, S.; Pieraccini, S.; Spada, G. The Self-Assembly Of Lipophilic Guanosine Derivatives. Advances and Applications Molecular Self-Assembly. 2012, 93–121.

Parkinson, G. N.; Lee, M. P. H.; Neidle, S. Crystal Structure of Parallel Quadruplexes from Human Telomeric DNA. Nature. 2002, 417, 876–880.

Roe, S.; Ritson, D. J.; Garner, T.; Searle, M.; Moses, J. E. Tuneable DNA-Based Asymmetric Catalysis Using a G-Quadruplex Supramolecular Assembly. Chemical Communications Chem. Commun. 2010, 46, 4309.

Shi, X.; Fettinger, J. C.; Davis, J. T. Ion-Pair Recognition By Nucleoside Self-Assembly: Guanosine Hexadecamers Bind Cations and Anions. Angewandte Chemie Angew. Chem. 2001, 113, 2909–2913.

Shi, X.; Mullaugh, K. M.; Fettinger, J. C.; Jiang, Y.; Hofstadler, S. A.; Davis, J. T. Lipophilic G-Quadruplexes Are Self-Assembled Ion Pair Receptors, And the Bound Anion Modulates the Kinetic Stability of These Complexes. J. Am. Chem. Soc. Journal of the American Chemical Society. 2003, 125, 10830–10841.

Williams, D. B. G.; Lawton, M. Drying Of Organic Solvents: Quantitative Evaluation of the Efficiency of Several Desiccants. The Journal of Organic Chemistry J. Org. Chem. 2010, 75, 8351–8354.

Wu, G.; Wong, A.; Gan, Z.; Davis, J. T. Direct Detection Of Potassium Cations Bound to G-Quadruplex Structures by Solid-State 39 K NMR at 19.6 T. J. Am. Chem. Soc. Journal of the American Chemical Society. 2003, 125, 7182–7183.